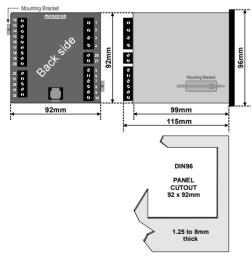


- **Under and Over Voltage and Frequency Protection**
- Adjustable Voltage and Frequency Deviation Set points
- "Pathfinder" function
- Optional very fast analogue output (<50mS), (F-versions)

Specifications

Auxiliary Voltage:	100-120, 200-240, 380-415 440-460 or 480VAC 40-70Hz (Fuse 2A)	
Optional Aux. Voltage:	24, 48 or 110VDC (Fuse 0,5A)	
Contact Rating:	AC: 100VA - 250V/2A max. DC: 50W - 100V/1A max.	
Adjustments:	Trip level:	Trip delay:
U/V: O/V:	0/-20% of V nom 0/+20% of V nom	0,1-30 secs
U/Hz: O/Hz:	45-65Hz 45-65Hz	0,1-30 secs
C-versions	(KPFV54C & KPFV54CF)	0,1-3 secs
Hysteresis:	Fixed to 1%	
Analogue Output:	Up to 20mA, max 500R	
(only on F-versions)	Up to 10V, min 100kohm	
	(other on request)	
Scale:	45-55Hz, 55-65Hz or 45-65Hz	
Temperature:	-20 to +70°C	
Weight:	0.6kgs	
Front protection:	IP52 (IP65 optional)	

Dimensions



The unit meets IEC60092-504 and the relevant environmental and EMC tests specified in IEC60068/60092 and IEC61000/60533 respectively, to comply with the requirements of the major Classification Societies

Description

KPFV54x is for use on three phase, four wire systems. KPFV54x provides precision monitoring of frequency and line voltage on any generator system. When trip delays are set to zero (0,1sec) operation corresponds with G59 requirements.

True RMS measurement not affected by heavily distorted waveforms provides highest up precision (1.0%) protection. User settable trip levels and delays. Colour of LEDs indicates alarm status. LEDs flash during count-down.

Less than 50mS short circuit detection. R1 (under & over frequency) and R2 (under & over voltage) activates when set level is exceeded and time delay has elapsed. R3 activates when R1 or R2 is activated and can be used as a common alarm.

The F-versions have an fast response mA output signal proportional to the Hz range.


Pathfinder Function

The "Pathfinder" function identifies the phase(s) causing the trip by the flashing pattern of the relevant LED(s).

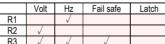


KPFV54x

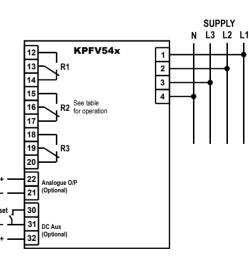


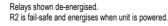


KPFV54D2 & KPFV54D2F



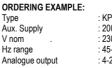
KPFV54E & KPFV54F (KPFV54E is the standard versi Volt Hz Fail safe Latch R1 R2





The MEGACON policy is one of continuous improvement, consequently equipment supplied may vary in detail from this publication

R3



KPFV54F 200-240V · 230V 45-65Hz : 4-20mA



Norway Denmark **United Kingdom**

egacon

www.megacon.com

ELECTRONIC CONTRO L AND INSTRUMENTATION

REF: Datasheet.KPFV54x - REV: 1.03/01.2016 © All rights reserved to Megacon ges to the information at any time con reserves the right to make any char